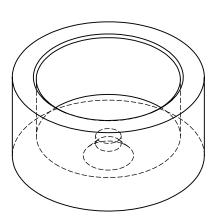
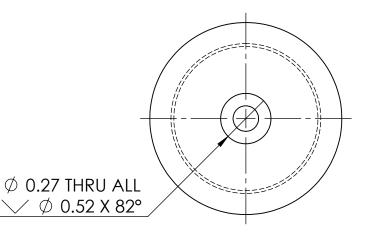


SCALE 1:2





PROPRIETARY AND CONFIDENTIAL	
THE INFORMATION CONTAINED IN THIS DRAWING	C

THE INFORMATION CONTAINED IN THIS DRAWING IS THE SOLE PROPERTY OF UNIVERSITY OF IDAHO, ME DEPARTMENT. ANY REPRODUCTION IN PART OR AS A WHOLE WITHOUT THE WRITTEN PERMISSION OF UNIVERSITY OF IDAHO, ME DEPARTMENT IS PROHIBITED.

CHECKED BY:

DIMENSIONS ARE IN INCHES THIRD ANGLE PROJECTION

DATE:

Block Project Coordinate w/ Notes

MATERIAL: 6061 T6 Aluminum

DESCRIPTION: Female Lathe Part

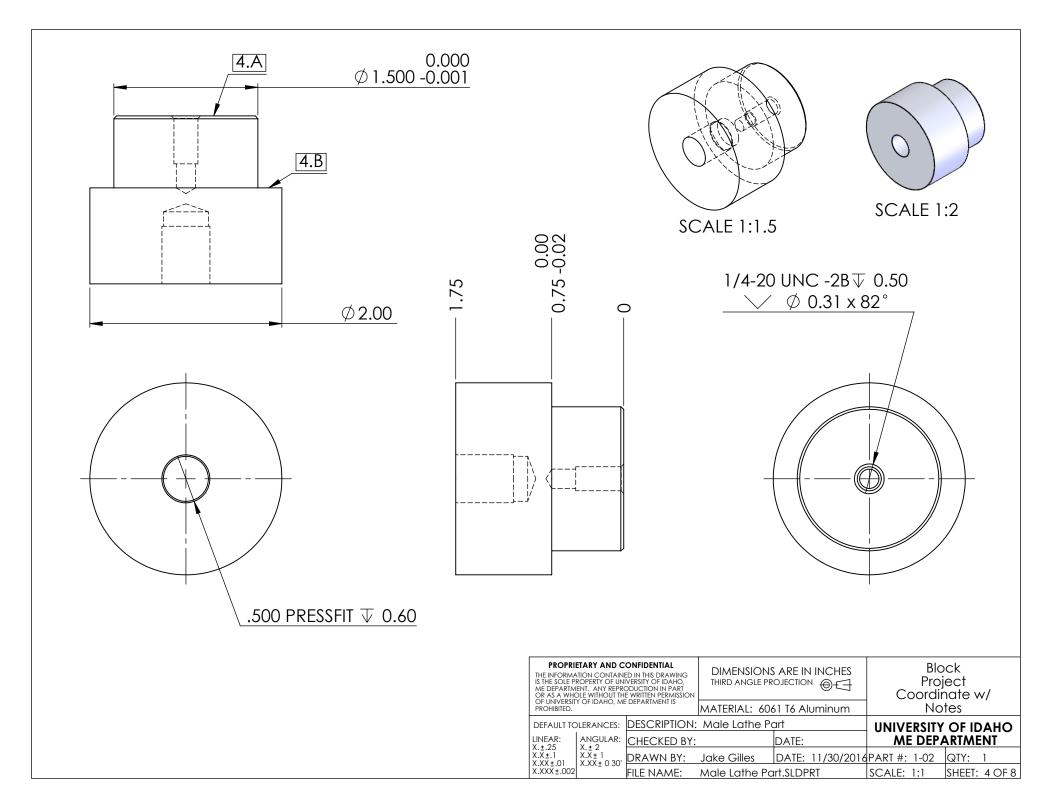
UNIVERSITY OF IDAHO ME DEPARTMENT

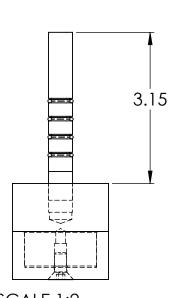
LINEAR: X.±.25 X.X±.1 X.XX±.01 X.XXX±.002 ANGULAR: X.± 2 X.X± 1 X.XX± 0 30'

DEFAULT TOLERANCES:

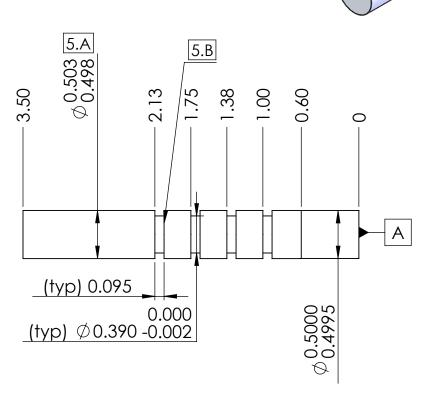
DRAWN BY: Jake Gilles FILE NAME: Female Lathe Part.SLDPRT

DATE: 11/30/2016 PART #: 1-01 QTY: 1 SCALE: 1:1 SHEET: 3 OF 8





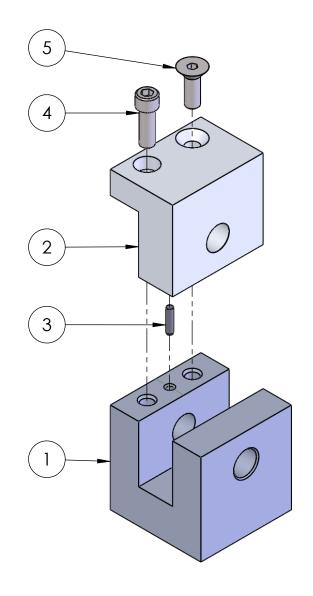


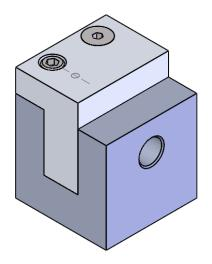


PROPRIETARY AND C THE INFORMATION CONTAINE IS THE SOLE PROPERTY OF UNI ME DEPARTMENT. ANY REPRO OR AS A WHOLE WITHOUT TH	DIMENSION THIRD ANGL	
OF UNIVERSITY OF IDAHO, ME PROHIBITED.	DEPARIMENT IS	MATERIAL:
DEFAULT TOLERANCES:	DESCRIPTION:	Lathe Pin

SIONS ARE IN INCHES
GLE PROJECTION ⊕ ← Block
Project
Coordinate w/
Notes

	1 KOMBRES.			1V17 (1 L K 17) L. 0001 10 7 (1011 111 10111		110103				
DEFAULT TOLERANCES:		LERANCES:	DESCRIPTION:	ESCRIPTION: Lathe Pin			UNIVERSITY OF IDAHO			
	LINEAR: ANGULAR: X.±.25 X.± 2		CHECKED BY:	Y: DATE:			ME DEPARTMENT			
	X.X ± .1	17.5	DRAWN BY:	Jake Gilles	DATE:	11/30/2016	PART #:	1-04	QTY:	1
	X.XXX ± .002		FII F NAME:	Lathe Pin SLDP	RT		SCALE.	1.1	SHEET.	5 OF 8





ITEM NO.	PART NO	QTY.	DESCRIPTION	SHEET NO
1	2-01	1	Bottom Block	7
2	2-02	1	Top Block	8
3	2-03	1	0.125 x 0.5 Dowel Pin	
4	2-04	1	1/4"-20 x 3/8" SHCS	
5	2-05	1	1/4"-20 x 3/8" CS Screw	

PROPRIETARY AND CONFIDENTIAL THE INFORMATION CONTAINED IN THIS DRAWING IS THE SOLE PROPERTY OF UNIVERSITY OF IDAHO, ME DEPARTMENT, ANY REPRODUCTION IN PART OR AS A WHOLE WITHOUT THE WRITTEN PERMISSION OF UNIVERSITY OF IDAHO, ME DEPARTMENT IS PROHBITED.			ED IN THIS DRAWING VERSITY OF IDAHO, DDUCTION IN PART E WRITTEN PERMISSION	DIMENSIONS ARE IN INCHES THIRD ANGLE PROJECTION MATERIAL:		Block Project Coordinate w/ Notes		
				TVO CIEICO CE.		110100		
	DEFAULT TO	LERANCES:	DESCRIPTION:	DESCRIPTION: Block Project Block Assembly			OF IDAHO	
	LINEAR: ANGULAR: X.±.25 X.± 2		CHECKED BY:		DATE:		ARTMENT	
	X.X±.1 X.XX±.01	1 1 2 1	DRAWN BY:	Jake Gilles	DATE: 2/10/2017	PART #: 2-00	QTY: 1	
X.XXX ± .002		FILE NAME:	2-00 Block Assembly.SLDPRT		SCALE: 1:1.5	SHEET: 6 OF 8		

