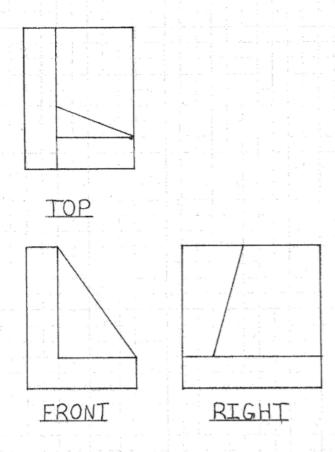
## CHECKSHEET FOR TECHNICAL DRAWING WORKSHOP ASSIGNMENT (HW2)

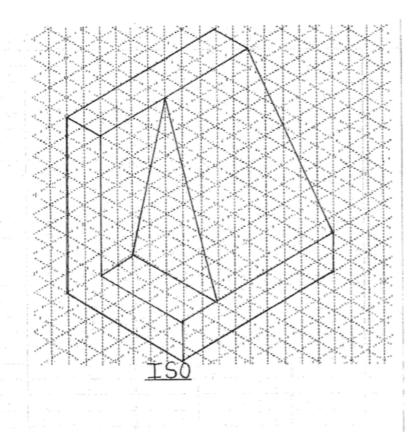
(Submit this sheet as your assignment coverpage)

NAME: SECTION #:	
Design Layout Final Products	/10
A completed title block on first page of assignment (Description, Filename, Revision) (sheet 1 of 7)	
Use of good drawing practices (straight edge/compass, line weights,	scaling, etc.
Views drawn correctly (line lengths, size and locations of features)	
Appropriate placement/alignment between views	
Use of centerlines and center marks (where appropriate) in <u>all</u> stand (Front/Top/Right) views	dard
Use of construction lines (where appropriate) to align views/feature	es (sheets 5-7)
Inclusion of missing dimensions on last page of assignment (sheet 7 of	of 7)
3 identified, described, and illustrated hand-sketching principles/te you may have struggled with but which added significant value to yo product in this assignment	•
Above and Beyond (Exemplary)	
Exceptional overall neatness (standard and iso views)	
Clean dimensioning scheme on sheet 7 of 7	
Other:	

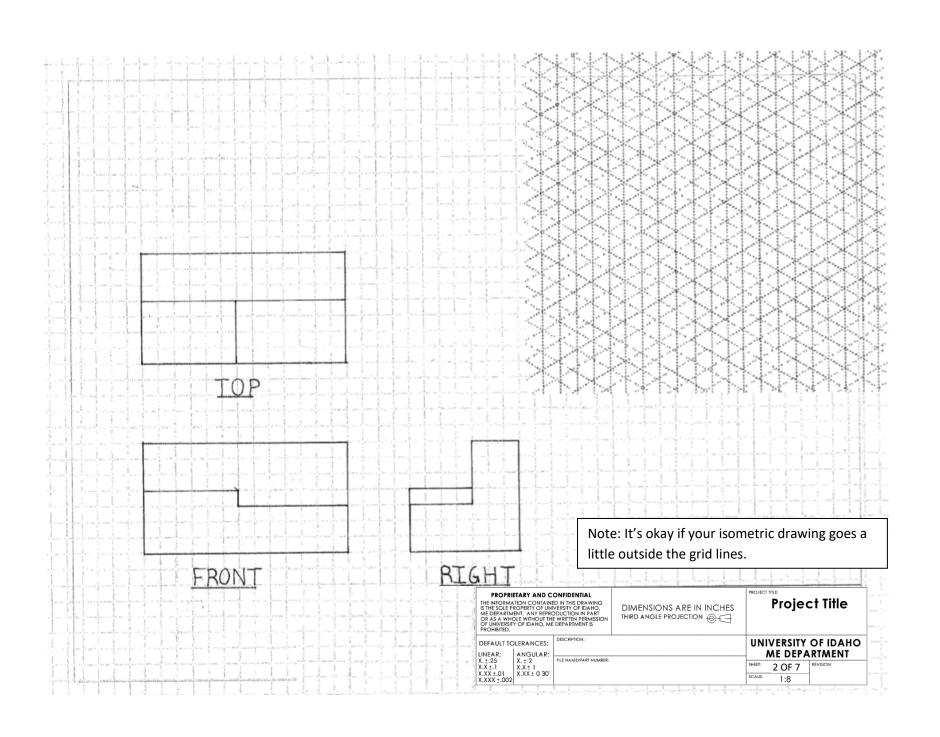
NOTE: the mentors will use assignment checksheets to grade your work. Be sure to include the checksheet as your assignment cover page at submission. For this assignment, use Adobe Scan (or similar) to convert your work to a pdf. Save your submission as "HW2\_Firstname Lastname" and upload your completed assignment to your submission folder in OneDrive. Ask questions if you need clarification on any of the tasks.

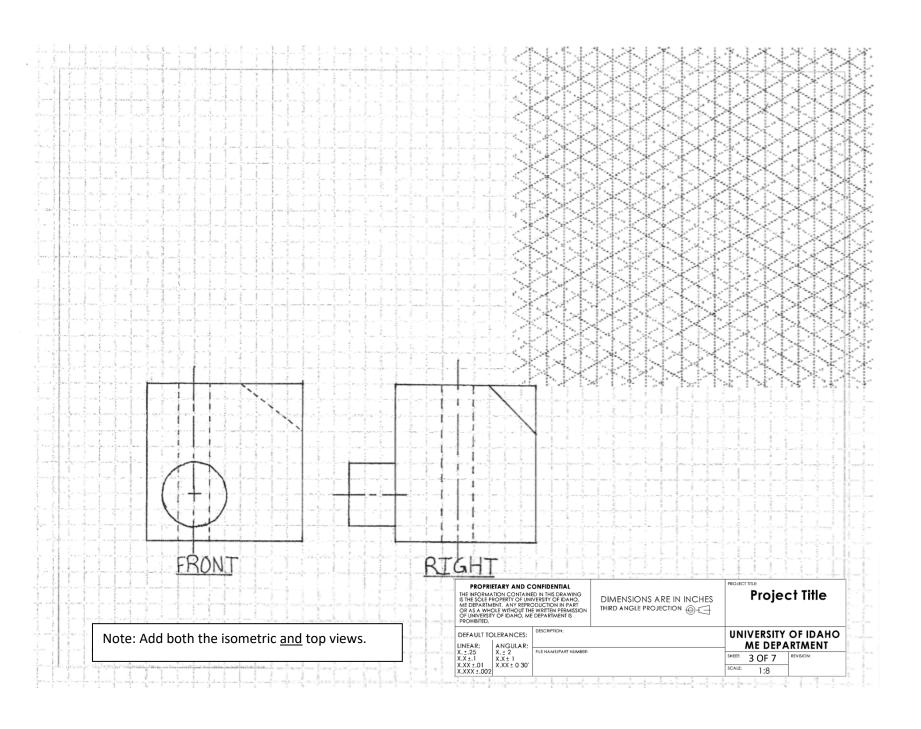
Point Deductions					
No cover page <i>(-0.5)</i>					
Not a pdf (-0.5)					
Poor quality scans (-0.5)					
Incorrect filename (-0.5)					

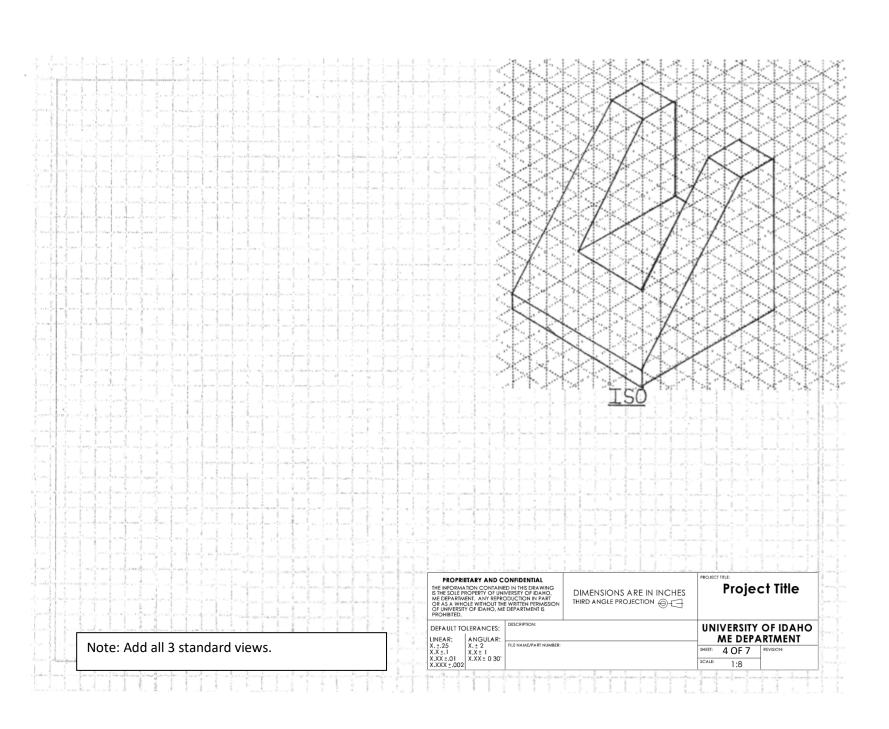


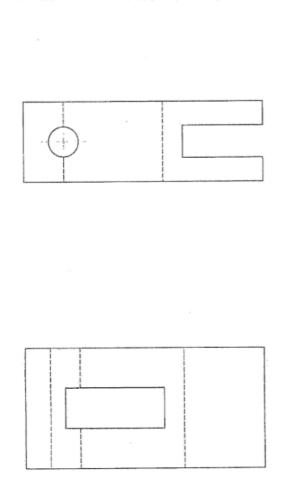


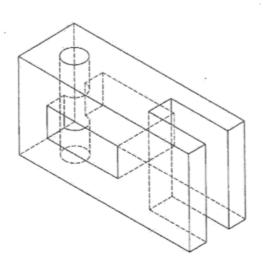
PROPRIETARY AND C THE INFORMATION CONTAINE IS THE SOLE PROPERTY OF UNI ME DEPARTMENT. ANY REPRO OR AS A WHOLE WITHOUT THI OF UNIVERSITY OF IDAHO, ME PROHIBITED.	ED IN THIS DRAWING VERSITY OF IDAHO, DDUCTION IN PART E WRITTEN PERMISSION	DIMENSIONS ARE IN INCHES THIRD ANGLE PROJECTION —	Project TITLE: Proje	ct Title
DEFAULT TOLERANCES: LINEAR: ANGULAR:	DESCRIPTION:		UNIVERSITY ME DEPA	
X.±.25 X.X±.1 X.X± 1	FILE NAME/PART NUMBER:		SHEET: 1 OF 7	REVISION:
X.XX ±.01 X.XXX ±.002 X.XX ± 0 30'			SCALE: 1:8	







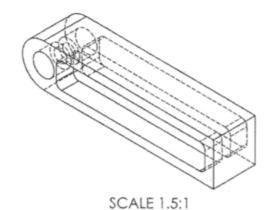





Note: Normally we will not show hidden lines in the isometric view. They are added here just to help you visualize the missing view.

THE INFORMATIO IS THE SOLE PROP ME DEPARTMENT	ON CONTAINE PERTY OF UNIV . ANY REPRO WITHOUT THE	DNFIDENTIAL  D IN THIS DRAWING VERSITY OF IDAHO, DUCTION IN PART E WRITTEN PERMISSION DEPARTMENT IS	DIMENSIONS ARE IN INCHES THIRD ANGLE PROJECTION	PROJECT		ct Title
	NGULAR:	DESCRIPTION:				OF IDAHO
X.X ±.1 X.	x± 1 XX± 1 XX± 0 30'	FILE NAME/PART NUMBER:		SHEET: SCALE:	5 OF 7 1:8	REVISION:

PROJECT TITLE:

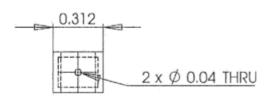


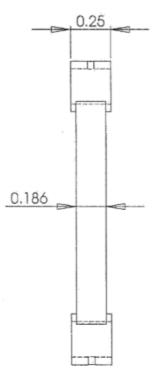
TOP

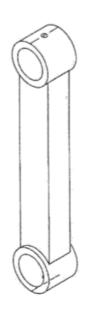


Note: Normally we will not show hidden lines in the isometric view. They are added here just to help you visualize the missing view. Also, we don't normally show tangent edges, but since they are shown, be sure to include them in your top view.

PROPRIETARY AND CONFIDENTIAL THE INFORMATION CONTAINED IN THIS DRAWING IS THE SOLE PROFERTY OF UNIVERSITY OF IDAHO, ME DEPARTMENT, ANY KEPRODUCTION IN PART OR AS A WHOLE WITHOUT THE WITTEN PERMISSION OF UNIVERSITY OF IDAHO, ME DEPARTMENT IS PROHIBITED.			ED IN THIS DRAWING VERSITY OF IDAHO, DDUCTION IN PART WRITTEN PERMISSION	DIMENSIONS ARE IN INCHES THIRD ANGLE PROJECTION	Project Title		
	LINEAR:	LERANCES:	DESCRIPTION:  FILE NAME/PART NUMBER:				OF IDAHO RTMENT
	X.±.25 X.X±.1 X.XX±.01 X.XXX±.002	X. ± 2 X.X ± 1 X.XX ± 0 30'	TILE NAME/FART NUMBER:		SHEET: SCALE:	6 OF 7 1:8	REVISION:







## FRONT

SolidWorks Educational License Instructional Use Only

PROPRIETARY AND CONFIDENTIAL THE INFORMATION CONTAINED IN THIS DRAWING IS THE SOLE PROPERTY OF UNIVERSITY OF IDAHO, ME DEPARTMENT, ANY REPRODUCTION IN PART OR AS A WHOLE WITHOUT THE WRITTEN PERMISSION OF JUNIVERSITY OF IDAHO, ME DEPARTMENT IS PROHIBITED.			DIMENSIONS ARE IN INCHES THIRD ANGLE PROJECTION	PROJECT		ct Title
LINEAR:	DLERANCES:	DESCRIPTION:			IVERSITY ME DEPA	OF IDAHO
X.±.25 X.X±.1 X.XX±.01 X.XXX+.002	X.±2 X,X±1 X.XX±030'	FILE NAME/PART NUMBER:		SHEET: SCALE:	7 OF 7	REVISION: